

ICSE 2003 Workshop on Software Architecture for Dependable Systems

Perspective-based Architectural Approach for Dependable Systems

Sheldon X. Liang, J. Puett, Luqi



Naval Postgraduate School May 2003

> Tel: (831) 656-3195 May 19, 2003 Fax: (831) 656-3225



ICSE 2003 Workshop on Software Architecture for Dependable Systems

Perspective-based Architectural Approach for Dependable Systems

- **Overview**
- Perspective-based Architecting
- Dependable Compositional Patterns

Tel: (831) 656-3195

Fax: (831) 656-3225

Conclusion



ICSE 2003 Workshop on Software Architecture for Dependable Systems



Objectives

- > to develop a method known as PBA¹
- > to incorporate rapid system prototyping (RSP)
- > to build a synthesizing approach that enables

Fax: (831) 656-3225

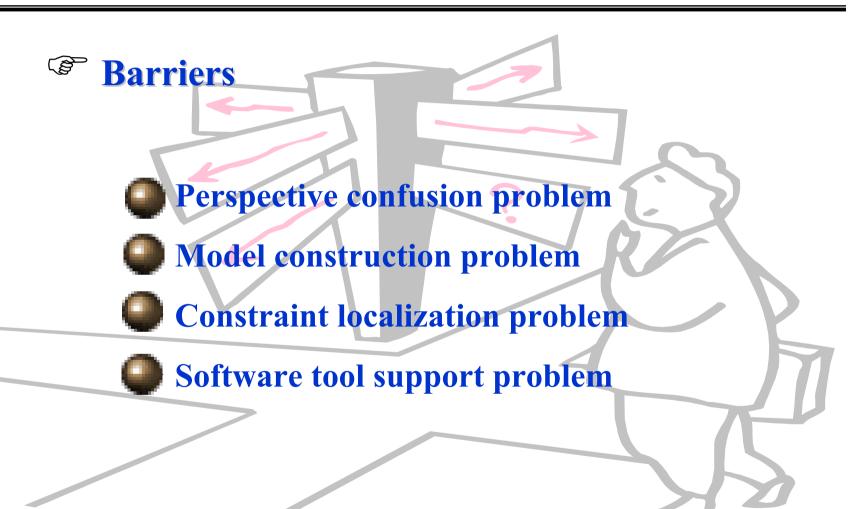
- ✓ explicitly architecting HDSIS²
- **✓** consistently engineering HDSIS

¹ PBA: Perspective-Based Architectural Approach

² HDSIS: Highly Dependable Software-Intensive Systems



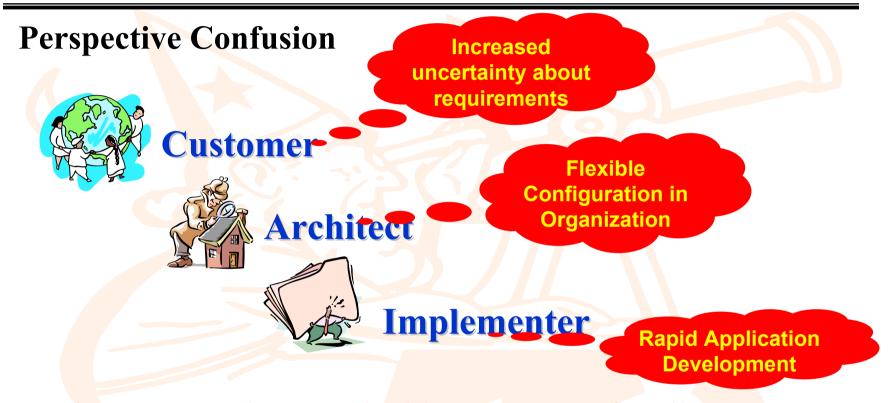
ICSE 2003 Workshop on Software Architecture for Dependable Systems



Tel: (831) 656-3195



ICSE 2003 Workshop on Software Architecture for Dependable Systems



They are not always coincident concerns for all stakeholders, sometimes they are even contradictory for customer, architect and implementer, respectively.

Tel: (831) 656-3195



ICSE 2003 Workshop on Software Architecture for Dependable Systems

Model Construction

Modeling a system against different perspectives should reflect different stakeholder's concerns, and it is required that these models are compatible

A transitional process can be applied to change one into the other with a dependability-conserved transformation.

Tel: (831) 656-3195

Fax: (831) 656-3225

6



ICSE 2003 Workshop on Software Architecture for Dependable Systems

Constraints Localization

Dependable properties of HDSIS, such as availability, reliability, integrity, security, maintainability, are generally translated into quantitative constraints

How to localize these constraints becomes key issue because it is not easy to find the crucial formal argument on which constraints are localized

Tel: (831) 656-3195



ICSE 2003 Workshop on Software Architecture for Dependable Systems

Software Tool Support

Intellectual models are to be represented as semantic formulas that is suitable for reasoning and manipulation by CASE tools and this will be the main challenge.

A well-formulated description provides the mechanism for reasoning and manipulation

Tel: (831) 656-3195



ICSE 2003 Workshop on Software Architecture for Dependable Systems

Solutions

- **►** Modeling HDSIS via multiple perspectives
- > Explicit architecture via compositional patterns

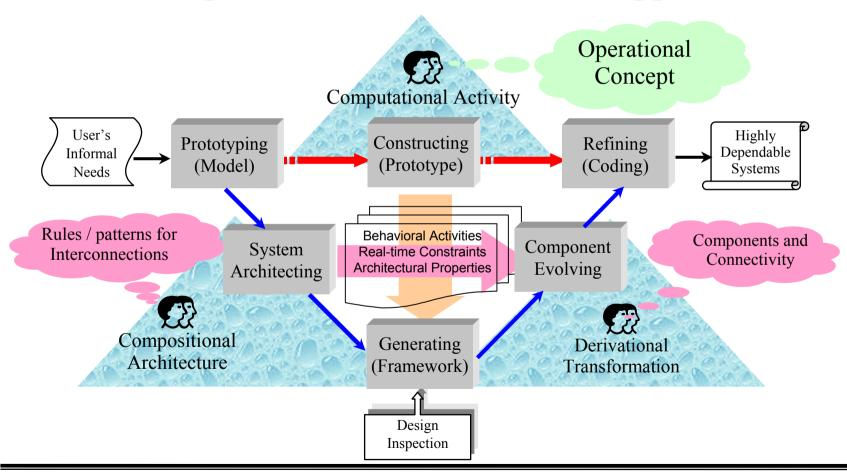
Tel: (831) 656-3195

- > Property formulation via localized constraints
- > System evolution via generic framework



ICSE 2003 Workshop on Software Architecture for Dependable Systems

PBA: Perspective-Based Architectural Approach



Tel: (831) 656-3195 Fax: (831) 656-3225



ICSE 2003 Workshop on Software Architecture for Dependable Systems

Tel: (831) 656-3195

Fax: (831) 656-3225



Perspective-Based Architectures

- Computational Activity
- **Compositional Architecture**
- Derivational Implementation
- Transitional Procedure



ICSE 2003 Workshop on Software Architecture for Dependable Systems

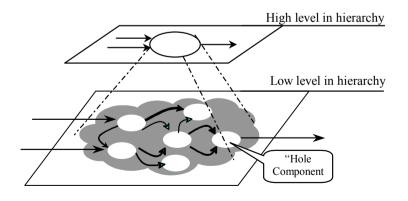
Computational Activity

Computational activity accounts for the customer perspective concerns of computation and interconnection

$$P_{\text{computation}} = [C_c, I, Ct(C_c, I)]$$

Tel: (831) 656-3195

Fax: (831) 656-3225



Computational activity is used to capture the activities and information flows that will accomplish the operational concept



ICSE 2003 Workshop on Software Architecture for Dependable Systems

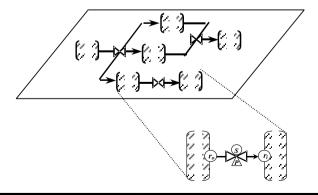
Compositional Architecture

Compositional architecture accounts for the architect's perspectives of explicit treatment of system composition and architecture with constraints localized on compositional patterns

$$P_{\text{composition}} = [C_c \Rightarrow R, R_o - S/P \rightarrow R_v, Ct(R, S, P)]$$

Tel: (831) 656-3195

Fax: (831) 656-3225



Compositional architecture provides a set of rules (patterns) that governs the interactions among components



ICSE 2003 Workshop on Software Architecture for Dependable Systems

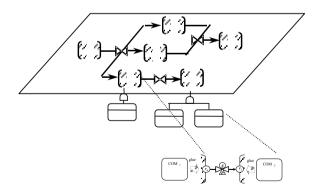
Derivational Implementation

Derivational implementation accounts for the implementer's perspectives of component derivation and connectivity

$$P_{\text{derivation}} = [R \supset C_p, (C_p \rightarrow R_0) - S_p] + (R_i \leftarrow C_p), Ct(C_p S, P)]$$

Tel: (831) 656-3195

Fax: (831) 656-3225

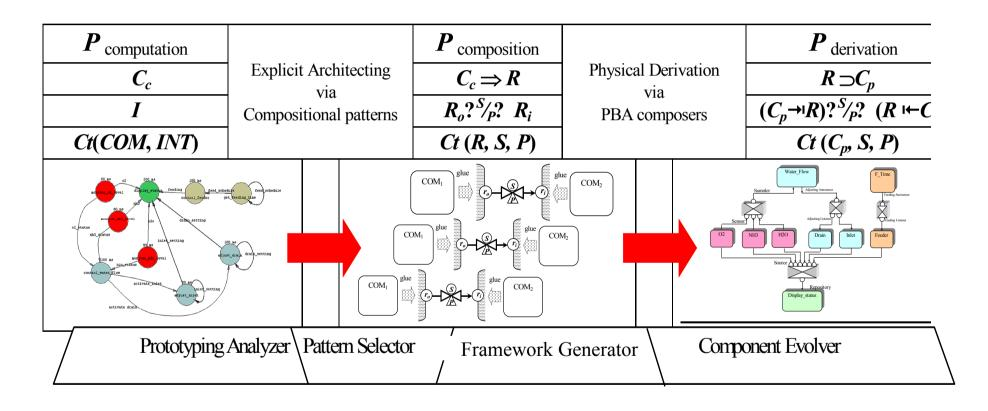


Derivational implementation identifies physical components and connectivity that will be instantiated to carry out the computational activity



ICSE 2003 Workshop on Software Architecture for Dependable Systems

Transitional Procedure



Tel: (831) 656-3195 Fax: (831) 656-3225



ICSE 2003 Workshop on Software Architecture for Dependable Systems

Tel: (831) 656-3195

Fax: (831) 656-3225



Dependable Compositional Patterns

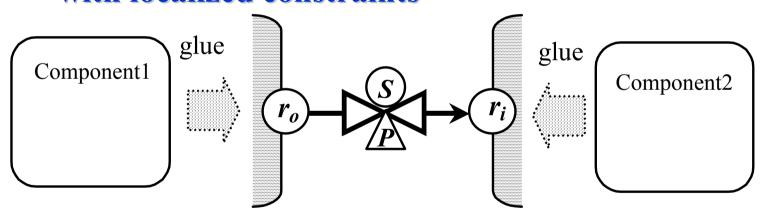
- Conceptual Model
- Formal Representation
- **Substantiated Interconnections**
- Dependability vs Constraints



ICSE 2003 Workshop on Software Architecture for Dependable Systems

Conceptual Model

Compositional patterns provide a set of rules that govern the interactions among components with localized constraints



Characterized as the interactions between two interactive roles via the architectural styles while complying with the communicatory protocols

Tel: (831) 656-3195



ICSE 2003 Workshop on Software Architecture for Dependable Systems

Formal Representation

```
composer Pipeline is generalized
                                                                          glue
                                                                                                             glue
                                                           Component1
   type Data is private;
                                                                                                                    Component2
   Size : Integer : = 100;
style as style as #pipe-filter#>:
protocol as <#dataflow-stream#>:
wrapper
 role Outflow is
   port
     procedure Output(d: Data);
     procedure Produce(d: Data) is abstract;
   computation
     Produce (d);
     *[ Output (d) \rightarrow Produce (d) \Diamond met(100) \rightarrow exception; ]
   end Outflow:
   role Inflow is
   port
    procedure Input(d: Data);
     procedure Consume(d: Data) is abstract;
   computation
     *[Input (d) \rightarrow Consume (d) \Diamond mrt(100) \rightarrow exception: ]
   end Inflow:
collaboration (P : Outflow; C : Inflow)
   P•Produce(d):
   *[P \cdot \text{Output}(d) \rightarrow P \cdot \text{Produce}(d) \square C \cdot \text{Input}(d) \rightarrow C \cdot \text{Consume}(d)]
end Pipeline;
```

-18



ICSE 2003 Workshop on Software Architecture for Dependable Systems

Substantiated Interconnections

Substantiating the interconnections among components deals with following four aspects:

- > Dependable composers to promote interactions
- > Heterogeneous forms to establish communication
- > Topological connectivity to guide configuration
- > Constraint localization to govern interconnections

Tel: (831) 656-3195



ICSE 2003 Workshop on Software Architecture for Dependable Systems

Topological Connectivity

Topological connectivity simplifies the interconnection among components and comes in the following forms:

- Fork (1~N): single producer to multiple consumers
- ➤ Merge (N~1): multiple producers to single consumer
- ➤ Unique (1~1): single producer to single consumer

Tel: (831) 656-3195

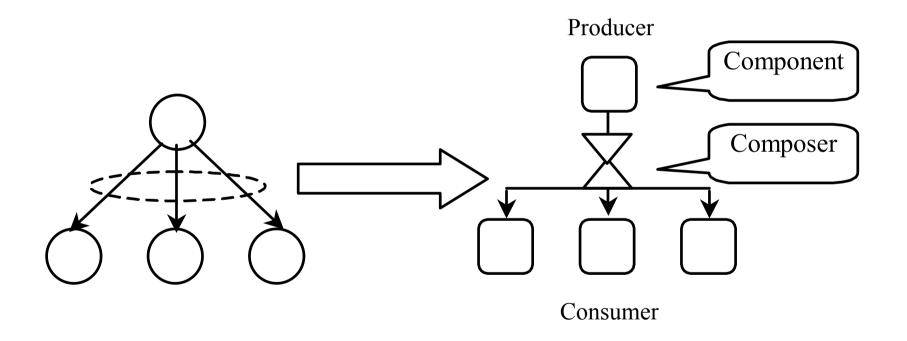
Fax: (831) 656-3225

➤ Hierarchy: external producer to interact with the internal consumer, and vice versa



ICSE 2003 Workshop on Software Architecture for Dependable Systems

Topological Connectivity -- FORK



Tel: (831) 656-3195 Fax: (831) 656-3225



ICSE 2003 Workshop on Software Architecture for Dependable Systems

Dependability vs Constraints

This deals with the abstraction of dependability, its translation to quantitative constraints, and the handling of these constraints applied in the design, construction, and evolution of a software-intensive system.

Dependability	Translation	Constraints	Localization	Patterns
AvailabilityReliabilitySecurityIntegrityFlexibility		 Consistency Compatibility Granularity Heterogeneity Real time Synchronization 		RoleStyleProtocol

Tel: (831) 656-3195



ICSE 2003 Workshop on Software Architecture for Dependable Systems

MET

Latency

Example of Localized Constraints

glue Component1 Component2 composer Pipeline is generalized role Outflow is Latency: the upper bound of communicating delay port : Maximum Execution Time of computation procedure Output(d: Data); procedure Produce(d: Data) is abstract; computation Produce (d); Dynamical design *[Output (d) \Diamond *latency*(60) \rightarrow Produce (d) \Diamond *met*(100) \Box latency-signaled \rightarrow LAT-EXCEPTION inspection to monitor system execution ☐ met-signaled → MET-EXCEPTION end Outflow; end Pipeline;

Tel: (831) 656-3195



ICSE 2003 Workshop on Software Architecture for Dependable Systems

Conclusion

- > Explicitly defined architectures promise: faster, better, cheaper systems
- > PBA uncovers perspective concerns customer, architect, implementer
- > PBA incorporates requirements validation prototyping / requirement adjustment
- > PBA quantifies invariant architecture heterogeneity, granularity, compatibility

Tel: (831) 656-3195



ICSE 2003 Workshop on Software Architecture for Dependable Systems

Thank you very much!



Tel: (831) 656-3195 Fax: (831) 656-3225